


School District General Fund Budget Workshop

Budget

- Annual Financial Plan
- Continuous Process
- Framework
- Priorities
- Public Hearing
- Approval



BUDGET TIMELINE

December

- Budget planning meetings Finance Department
- Preparing google budget sheets
- Calendarizing Senior Leadership Team (SLT) budget meetings

January

- Projected enrollment given to Human Resources
- Initial meeting with Budget Advisory Council (BAC) meeting
- •SLT collaboration with principals and division leaders on budget priorities
- Gathering recommendations from board members (workshop)

February

- BAC meeting
- •Assessment of "what works"
- SLT sets budget priorities
- Board reviews budget priorities
- Principals to complete google budget sheets

March

- •SLT to complete google budget sheets
- Obtain updated information from County Auditor to finalize local revenue projections

BUDGET TIMELINE

April

- Revisit revenue projections
- Board Budget Workshop First Reading April 25, 2023


May

- Revisit revenue projections
- Board Meeting Second Reading May 16, 2023

June

- Revisit revenue projections
- Board meeting Third Reading and Public Hearing June 13, 2023

A day in the life of funding decisions





Budget Process

- Conduct Need Assessments and Set Budget Priorities
- Project Expenditures
- Project Revenue
- Adjustments



Challenges

Fiscal Year 2024:

- Salary Step (2%) Estimated \$6,000,000
- Inflation Rising Cost (2%) \$700,000
- Elementary School #19 Staff \$300,000

Fiscal Year 2025:

- ESSER Funding Cliff \$7,000,000 annually
- Capital Project Cost \$19,000,000+



Revenue



 Local Taxes - Growth Projection -Prior Year \$3M

Tier III Tax Revenue - \$3.3M increase for FY 2024



Say Something



What most resonated with or most surprised you based on what you heard?

What questions you have now?

Note: Questions that are not discussed should be placed on the parking lot.



State Funding Change

FY 22 135 Day Counts



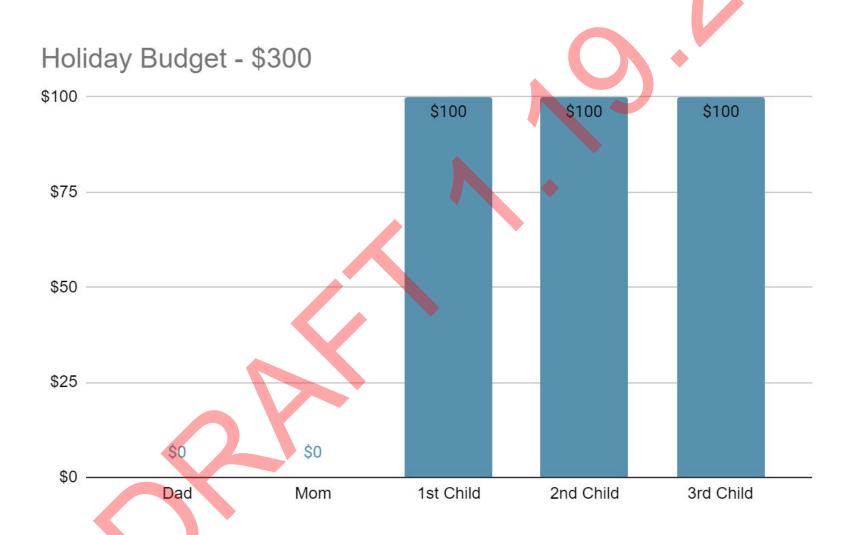


Family Perspective

Holiday Budget \$300



Family Perspective





Say Something

How did these charts help to illustrate our current state more clearly?



Revenue vs. Expenses



Unknowns

- Increase in health insurance
 - Prior year \$3,316,209
- **■** Retirement increase
 - Prior year \$2,342,378
- **■** Governors \$2,500 teacher salary increase
 - Will it be funded? Fully funded?
 - First year teacher \$41,410 + \$1,090 = \$42,500



Say Something



How does this information directly impact your work?

What questions do you have now?

Note: Questions that are not discussed should be placed on the parking lot.



Next Steps

Finalize Priorities





